

Date: 29/01/2018

Place: Žilina, Slovakia

Knowledge FOr Resilient soCiEty

CONSORTIUM MEETING, STUDY VISIT AND TRAINING AT UNIVERSITY OF ZILINE

WEBINARS - EXPERIENCES FROM NOVI SAD

Branko Savic, Verica Milanko, Branka Petrovic
Higher Education Technical School of Professional Studies
Novi Sad, Serbia







SEVEN LECTURES - SEVEN WEBINARS

November 2017 – January 2018

An example of joint work on the project through Teaching Mobility from the Special Mobility Strand between

The Faculty of Technical Sciences and

The Higher Education Technical School of Professional Studies





Learning material content









Everything is allowed for download – it is an open source.





Webinar definition

Webinar – a seminar conducted over the Internet. Short for Web-based seminar, a webinar is a presentation, lecture, workshop or seminar that is transmitted over the Web using video conferencing software.

A key feature of a Webinar is its interactive elements; the ability to give, receive and discuss information in real-time.

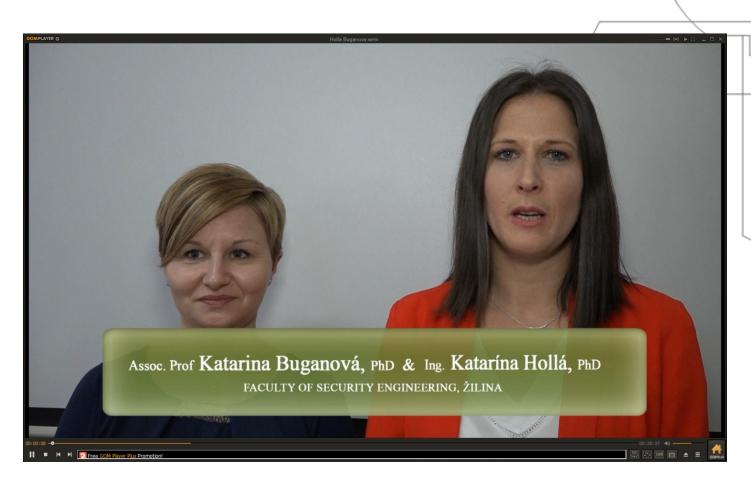












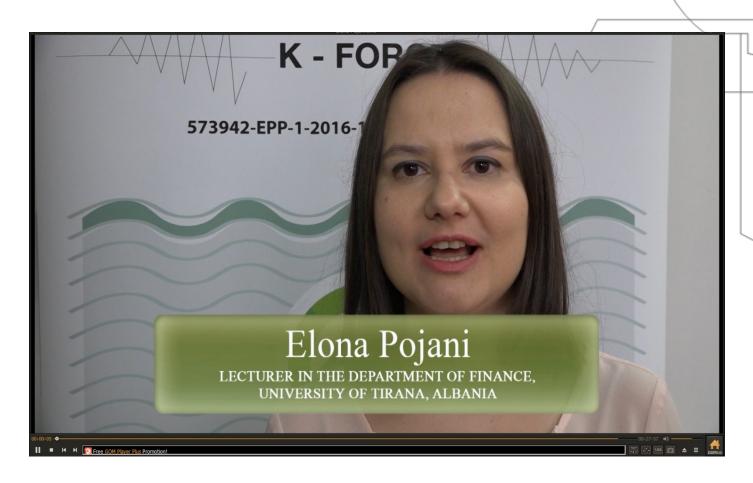






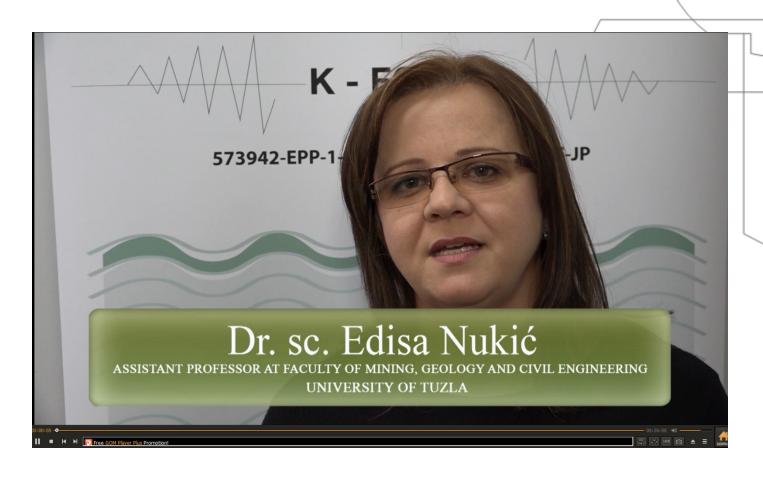
























Tasks division

- ✓ Meeting the guests and directing them to the School
- ✓ Recording, editing and subtitling
- ✓ Uploading webinars to the project site



Organization

- ✓ Contact with the guest lecturers,
- ✓ Pre-recording phase
- ✓ Recording
- ✓ Post-production





Contact with guests

Determine a contact person.

Ask the guests to prepare:

- ✓ Written version of the lecture with questions, and the PowerPoint presentation, and
- ✓ Subtitles and webinar PowerPoint presentation.

Send the address and explain how to get there.

Agree about the date and time of the event.

Ask them not to wear anything that wrinkles easily or has stripes or dots.

Remind them to send the required material.





Pre-recording phase

- ✓ Room selection
- √ K-FORCE roll-up banner or poster
- ✓ Inform occupants about the recording
- √ Wi-Fi password
- ✓ Provide refreshments, snacks and medicaments

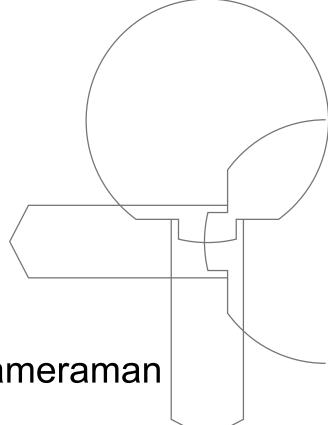




Recording

✓ Make the recording as simple as possible

✓ Engage a skilful and patient cameraman





Post-production

- ✓ Save time and money find one person who can do the recording, editing and subtitling.
- ✓ Set deadlines.
- ✓ Make sure you have a replacement for the cameraman.



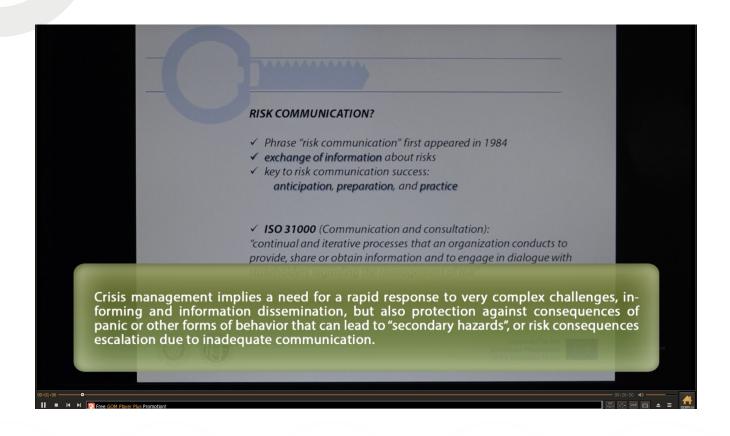
Subtitling







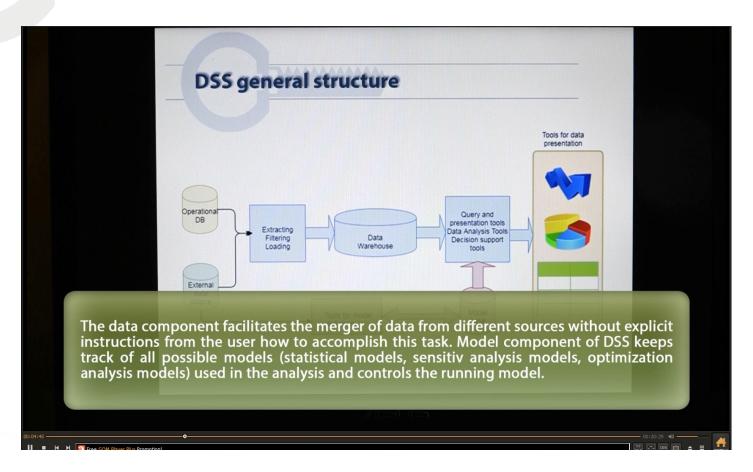
Subtitling







Subtitling





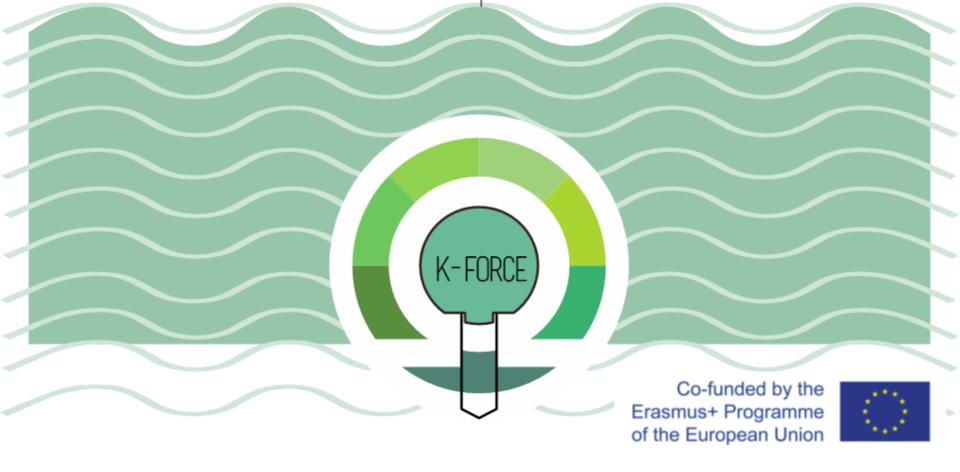


Next semester activities

- ✓ Translations of webinars from English to local languages and subtitling
- ✓ Planned teaching visits to Novi Sad in the next semester.
- ✓ Selection of topics for guest lectures for the rest of the year.







Thank you for your attention

Contact info about the presenter: Branka Petrovic, petrovic.b@vtsns.edu.rs

Knowledge FOr Resilient soCiEty